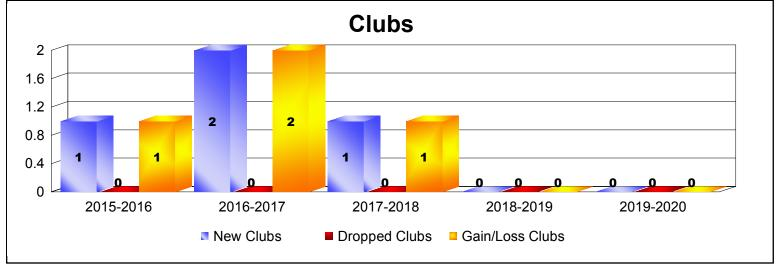
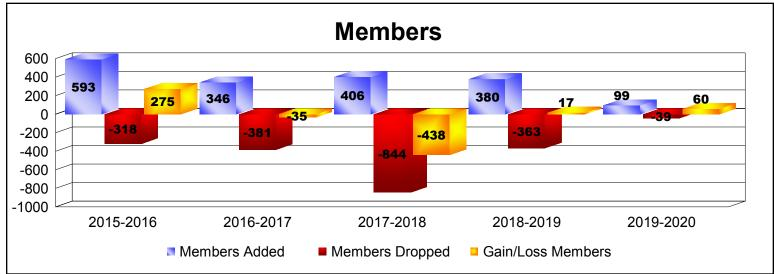
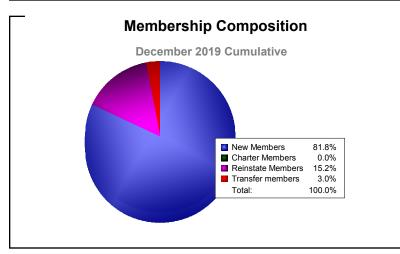
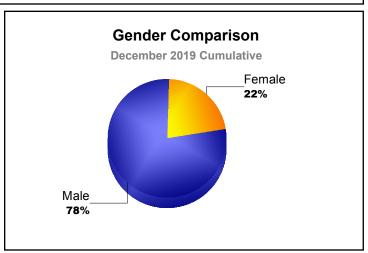
District 300B1 As of December 2019 Cumulative

Year	New Clubs	Dropped Clubs	Gain/ Loss Clubs	New Members	Charter Members	Reinstate Members	Transfer Members	Total Member Added	Total Members Dropped	Gain/ Loss Members
2015-2016	1	0	1	507	47	37	2	593	-318	275
2016-2017	2	0	2	254	76	15	1	346	-381	-35
2017-2018	1	0	1	298	49	49	10	406	-844	-438
2018-2019	0	0	0	341	1	34	4	380	-363	17
2019-2020	0	0	0	81	0	15	3	99	-39	60
Average	1	0	1	296	35	30	4	365	-389	-24









MBR0065 Page 1 of 1 1/6/2020 4:32:56AM